## **UPICIDE** INTERNATIONAL

# MECHANICAL TRUCK MOUNT MIXERS

### **Standard Equipment**

- Two Patented Freestanding Vertical Cutting Augers
- Manual Restrictor Plates
- (2) Heavy-Duty, Two-Stage Planetary Drives
- Replaceable Forage Cutting Blades
- Ultra Wear Kicker Plates
- Front Center Discharge Door
- Viewing Platform
- 8' Flat Variable Speed Hydraulic Driven Chain Discharge Conveyor with Hydraulic Extender
- 4 pt DG Stad 04 Plus Scale with Remote Port and 12 Recipe Programming Capability
- Tub Mounted Weight Repeater
- Cab Display
- Heavy-Duty Tubular Steel Bolsters
- 3/4" M/S Floor
- 1/4" AR200 Walls
- 5/8" AR200 Auger Flighting

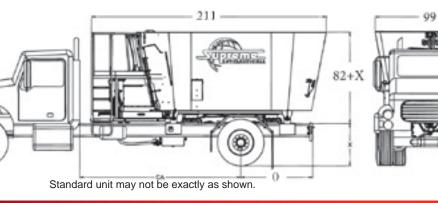




	Imperial	Metric
Empty Weight	11,500lbs	5,216kg
Height	82in	208cm
Height W/10" Extension	92in	234cm
Overall Width	99in	251cm
Overall Length	211in	536cm
Min. Power Required	210HP	154.5kW
Capacity w/ Extension	555 cu ft	15.7 m <sup>3</sup>
Capacity Struck Level	480 cu ft	13.6 m <sup>3</sup>

#### **Additional Standard Equipment**

• (8) Replaceable Forage Cutting Blades

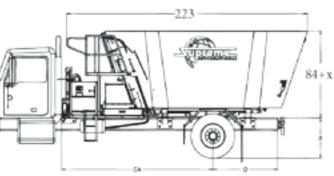


Height of truck frame to top of tub. Add to truck frame height for overall height.

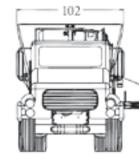
Overall width and length dependent on style of truck, conveyor/discharge options ordered.



	Imperial	Metric
Empty Weight	12,280lbs	5,570kg
Height	84in	213cm
Height W/10" Extension	94in	239cm
Overall Width	102in	259cm
Overall Length	223in	566cm
Min. Power Required	260HP	191.2kW
Capacity w/ Extension	641 cu ft	18.2 m <sup>3</sup>
Capacity Struck Level	549 cu ft	15.6 m <sup>3</sup>



Standard unit may not be exactly as shown.



### **Additional Standard Equipment**

• (10) Replaceable Forage Cutting Blades

Height of truck frame to top of tub. Add to truck frame height for overall height.

Overall width and length dependent on style of truck, conveyor/discharge options ordered.



	Imperial	Metric
Empty Weight	12,385lbs	5,618kg
Height	92in	234cm
Height W/10" Extension	102in	259cm
Overall Width	102in	259cm
Overall Length	213in	542cm
Min. Power Required	260HP	191.2kW
Capacity w/ Extension	649 cu ft	18.4 m <sup>3</sup>
Capacity Struck Level	568 cu ft	16.1 m <sup>3</sup>

Additional Standard Equipment

(10) Replaceable Forage Cutting Blades

Height of truck frame to top of tub. Add to truck frame height for overall height.

Overall width and length dependent on style of truck, conveyor/discharge options ordered.

Standard unit may not be exactly as shown.

